Tibotec BVBA Generaal De Wittelaan L11 B3 B2800, Mechelen mpeeter7@tibbe.jnj.com

Thorough QT trial with TMCI25 (etravirine; ETR) dosed at 200mg bid and 400mg qd in HIV-negative volunteers



M Peeters, 'K Janssen, 'G De Smedt, 'TN Kakuda, 'M Schöller-Gyüre, 'R Lachaert, 'RMW Hoetelmans, 'BJ Woodfall' 'Tibotec BVBA, Mechelen, Belgium; 'Tibotec Inc., Yardley, PA, USA

Abstract

Background: TMC125, a next-generation NNRTI, has shown antiviral benefit in two large Phase III studies. In vitro, TMC125 has no effect on hERG and no relevant electrocardiogram (ECG) changes were observed in dogs administered up to 400mg/kg/day of TMC125. ECG parameters in healthy or HIV-infected volunteers have shown no clinically-relevant changes. This thorough QT study was conducted in accordance with ICH E14 guidelines to confirm the lack of QT prolongation by TMC125.

Methods: A double-blind, double-dummy, randomised, placeboand active-controlled, four-period crossover trial was conducted in 41 HIV-negative volunteers (19 female/22 male). Volunteers received TMC125 200mg bid, TMC125 400mg qd, moxifloxacin 400mg qd (positive control), and placebo in separate sessions. Each treatment was given for 8 days followed by a washout period of ≥14 days. On Days –1, 1 and 8 of each session, 12-lead triplicate ECGs were collected at 11 timepoints over 12 hours. Safety and tolerability were assessed.

Results: During TMC125 treatment, the upper limit of all 90% confidence intervals (Cls) of the mean time-matched differences in QTcF was below the 10ms threshold defined by the ICH E14 guidelines. The maximum least square means (90% CI) difference of the time-matched changes in QTcF versus placebo on Day I was +0.1ms (-2.64 to 2.92), -0.2ms (-2.59 to 2.10) and +10.1ms (7.33 to 12.77) for TMC125 200mg bid, TMC125 400mg qd, and moxifloxacin, respectively; on Day 8 these values were +0.6ms (-2.13 to 3.29), -1ms (-4.42 to 2.52), and +10.3ms (6.76 to 13.89), respectively. During TMC125 treatment, no QTcF values >60 ms were observed and no changes occurred on PR and QRS interval or heart rate. No gender differences were observed and results were similar when other QT correction methods were applied. Short-term administration of TMC125 was generally safe and well tolerated.

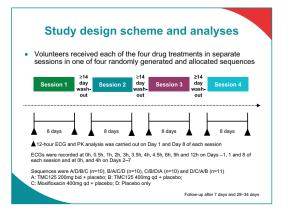
Conclusions: TMC125 does not prolong the QT interval. No clinically-relevant ECG changes were observed in healthy volunteers receiving TMC125.

Introduction

- TMC125 is a next-generation NNRTI¹ that demonstrated significant antiviral benefit in the two DUET Phase III trials in treatment-experienced. patients with documented NNRTI resistance^{2,3}
- Preclinical data have shown no effect of TMC125 on hERG channels or cardiac function (in-vitro data and ECG studies in dogs)⁴
- Phase II and III studies of TMC125 have shown no evidence of cardiac safety issues^{2,3,5-8}
- Some antiretrovirals (including NNRTIs) have been associated with EC changes including QT prolongation⁹⁻¹¹ and a thorough QT/QTc trial is a requirement from Health Authorities¹²
- The primary aim of the study was to evaluate the effect of two different TMC125 dosing regimens on the QT/QTc interval in healthy, HIVnegative volunteers. Additional safety and tolerability parameters were also assessed

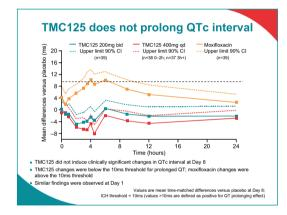
Study design

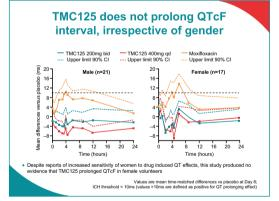
- Treatments compared were TMC125 200mg bid, TMC125 400mg qd, moxifloxacin 400mg qd (positive control) and placebo
- Each treatment was given in a separate session for 8 days, followed by a washout period of $\geq\!14$ days ECGs (12-lead time-matched triplicate) were collected at 11 timepoints over
- 12 hours on Days -1, 1 and 8 of each session to cover the extent of exposure to the study drug and diurnal variation
- Pharmacokinetic (PK) samples were collected within 5 minutes of each ECG recording on Days 1 and 8 and following pre-dose ECGs on Days 5–7
- Safety and tolerability assessments were performed throughout the trial and
- กรนันนังกล) ethics committe he Declaration of Helsinki



Parameters and analyses Primary objective • QT/QTc interval compared with placebo • QT interval corrected for heart rate using Fridericia's correction factor (QTcF; QTc = QTrRR==)19 • maximum mean change: change from baseline on drug for each corresponding time (time-matched change) minus the corresponding change from baseline on placebo (time-matched change) minus the corresponding change from baseline on placebo dary objectives or ECG parameters: heart rate; PR, RR and QRS intervals s mL) and C_{min} (ng/mL; bid and qd regimens), AUC_{12h} (ng•h/mL; bid regimen) and ad earlies on the control of C_{max} (ng/mL) and C_{min} (ng/mL, AUC₂₆ (qd regimen) olasma concentration-effect relationship for QTcF Safety assessments: descriptive statistics and passes concentration-effect relationship for QTcF adverse events evaluated throughout and graded by severity aboratory assessments (Days 1, 5 and 9; DAIDS toxicity grading table) and vital signs (Days -1, 1, 2 and 5 -9) attistical analyses (intent-to-treat) QTcFCC descriptive statistics including 90% CI, mixed-effects model and Kruskal-Wallis test for comparison of the active treatment versus placebo Comparison of the active treatment versus placebo Safety assessments: descriptive statistics C_{max} = maximum plasma concentration; C_{min} = minimum plasma concentration; AUC_{13246x} = area under the plasma concentration-time curve from time of administration to 12/24 hours after dosing

Demographics Height, cm Weight, kg 77 (47-104) Race, n (%) Caucasian Black





Additional effects on ECG parameters

- No volunteers receiving TMC125 had a QTcF >450ms (threshold of particular clinical concern),12 compared with three receiving moxifloxacin (8%) and one on placebo (3%)
- No QTcF increases >60ms (threshold of particular clinical concern)¹² There were no consistent or clinically relevant changes over time in
- any of the other ECG parameters during TMC125 treatment
- Low heart rate (≤50bpm) was the most common treatment-em abnormal ECG effect, observed in 15 volunteers (37%) across the four treatment groups
 - the trial was performed in young healthy volunteers (54% men), so this finding is not unexpected

PK parameters for TMC125 (mean ± SD)

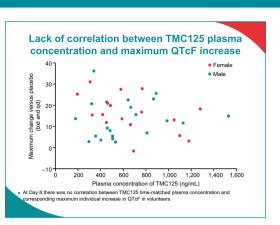
PK parameter		TMC125 200mg bid (n=39)	TMC125 400mg qd (n=37)	Least squares mean ratio (90% CI)
Day 1	C _{max} (ng/mL)	370 ± 149	715 ± 264	-
	$AUC_{tau}^{\ddagger}(ng\boldsymbol{\cdot}h/mL)$	2,281 ± 1,005	6,688 ± 2,749	-
Day 8	C _{min} (ng/mL)	469 ± 149	364 ± 133	0.75 (0.72-0.79
	C _{max} (ng/mL)	959 ± 278	1,393 ± 386	1.44 (1.37-1.50
	AUC‡ (ng•h/mL)	8,195 ± 2,428	17,220 ± 5,009	1.03 (1.00-1.07

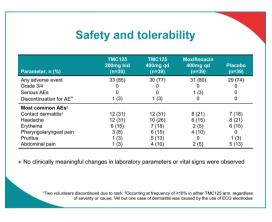
- When dosed qd TMC125 displayed a higher C_{max}
- PK data for moxifloxacin was comparable to that reported in literature

*TMC125 200mg bid was used as reference and 400mg qd as test;

\$\frac{\pi}{AUC}_{12h}\$ (bid dosing) or AUC_{24h} (qd dosing)

SD = standard deviation





Conclusions

- The administration of TMC125 did not prolong QTcF.
- A lack of effect of TMC125 on QTcF was demonstrated irrespective of gender.
- There were no clinically consistent or relevant changes in any other ECG parameters with TMC125.
- Daily exposure to TMC125 was similar for bid and qd dosing.
- No correlation was observed between TMC125 plasma concentrations and QTcF. A 44% increase in C_{max} of TMC125 when administered qd did not cause QTcF prolongation.
- Safety and tolerability were similar for both TMC125 regimens despite a higher C_{max} for qd TMC125; no new safety issues were identified.
- The results of the thorough QT study demonstrate that TMC125 can be safely administered without the need for ECG monitoring.

References

- I. Vingerhoets J, et al. J Virol 2005;79:12773-82.
- 2. Madruga JV, et al. Lancet 2007;370:29-38.
- 3. Lazzarin A, et al. Lancet 2007;370:39-48.
- 4. Tibotec Data on file.
- 5. Gazzard B, et al. AIDS 2003;17:F49-54.
- 6. Gruzdev B, et al. AIDS 2003;17:2487-94.
- 7. The TMC125-C223 Writing Group. AIDS 2007;21:F1-F10.
- 8. Montaner J, et al. EACS 2005. Abstract LBPS3/7B.

11. Castillo R, et al. Ann Pharmacother 2002;36:1006-8.

- 9. Gianotti N, et al. AIDS 2007;21:1648-51.
- 10. Anson BD, et al. Lancet 2005;365:682-6.
- 12. International Conference on Harmonisation of Technical Requirements for Registration of Pharmaceuticals for Human Use. ICH Guideline E14,
- 12th May 2005; http://www.ich.org. 13. Fridericia LS. Acta Med Scand 1920;15:335-642.

Acknowledgements

The authors would like to express their gratitude to the volunteers. We also acknowledge

- Tibotec study team
- W Haazen, MD, SGS LSS, Antwerpen, Belgium
- Trial monitor, GCO Janssen-Cilag, Berchem, Belgium
- MP Bouche, PRD Beerse, Belgium (bioanalysis).